

SCORE BY QUARTERS

Team	1st	2nd	3rd	4th	Total
NC State	0	7	7	21	35
Clemson	28	17	14	0	59

SCORING SUMMARY

Qtr	Time	Scoring Play	V-H
1st	13:29	CLEM - #2 C.Klubnik 55 yd rush (#81 N.Hauser kick), 4-75, 01:31	0-7
1st	07:56	CLEM - #0 A.Williams 31 yd pass from #2 C.Klubnik (#81 N.Hauser kick), 6-91, 01:34	0-14
1st	05:07	CLEM - #0 A.Williams 2 yd pass from #2 C.Klubnik (#81 N.Hauser kick), 5-18, 02:05	0-21
1st	02:08	CLEM - #7 P.Mafah 38 yd rush (#81 N.Hauser kick), 1-38, 00:07	0-28
2nd	07:25	NCST - #7 J.Waters 5 yd pass from #16 C.Bailey (#94 K.Vinesett kick), 9-71, 04:37	7-28
2nd	05:53	CLEM - #22 C.Turner 18 yd rush (#81 N.Hauser kick), 5-75, 01:32	7-35
2nd	01:15	CLEM - #26 J.Haynes 19 yd rush (#81 N.Hauser kick), 9-89, 03:12	7-42
2nd	00:00	CLEM - #81 N.Hauser 20 yd FG, 7-24, 00:47	7-45
3rd	09:07	CLEM - #8 A.Randall 4 yd pass from #2 C.Klubnik (#81 N.Hauser kick), 7-54, 03:05	7-52
3rd	06:38	NCST - #0 K.Raphael 10 yd rush (#94 K.Vinesett kick), 4-75, 02:29	14-52
3rd	00:32	CLEM - #23 A.Hampton 53 yd interception return (#81 N.Hauser kick), 00:13	14-59
4th	12:07	NCST - #20 H.Smothers 2 yd rush (#94 K.Vinesett kick), 6-75, 03:25	21-59
4th	08:21	NCST - #28 D.Jones, II 6 yd rush (#94 K.Vinesett kick), 4-52, 01:39	28-59
4th	00:05	NCST - #80 T.Anderson 40 yd pass from #12 L.Thomas (#94 K.Vinesett kick), 10-87, 03:42	35-59

TIME DETAILS

Kickoff time: 12:08 PM End of Game: 03:39 PM Total elapsed: 03:30

OFFICIALS

Referee: Adam Savoie Umpire: Brandon Ellison Linesman: Darryl Johnson Line judge: Peter Beratta Back judge: Michael Griffith Field judge: Wayne Rundell Side judge: Brian McGready Center judge: Jon Baden Replay Official: Kris Raper

WEATHER

Weather: Sunny





NC STATE

RUSHING		No.	Gain	Loss	Net	TD	Lg	Avg
Kendrick Raphael		10	97	3	94	1	40	9.4
Hollywood Smothers		8	45	4	41	1	21	5.1
Jordan Waters		7	35	0	35	0	9	5.0
Demarcus Jones, II		3	13	0	13	1	7	4.3
Lex Thomas		1	9	0	9	0	9	9.0
Kevin "KC" Concepcion		2	4	0	4	0	2	2.0
CJ Bailey		7	15	28	-13	0	7	-1.9
	Totals:	38	218	35	183	3	40	4.8

PASSING	C-A-I	Yds	TD	Long	Sack
CJ Bailey	16-25-1	204	1	36	2
Lex Thomas	4-6-0	53	1	40	0
Totals:	20-31-1	257	2	40	2

RECEIVING	TAR	No.	Yards	YAC	TD	Long
Kevin "KC" Concepcion	11	5	40	31	0	13
Justin Joly	5	3	72	40	0	36
Terrell Anderson	4	3	40	29	1	40
Jordan Waters	2	2	19	15	1	14
Wesley Grimes	1	1	23	17	0	23
Keenan Jackson	2	1	15	0	0	15
Demarcus Jones, II	1	1	14	10	0	14
Dacari Collins	1	1	13	0	0	13
Noah Rogers	1	1	13	13	0	13
Dante Daniels	1	1	9	0	0	9
Jakolbe Baldwin	1	1	-1	2	0	0
Totals:	30	20	257	157	2	40

PUNTING	No.	Yds	Avg	Long	In20	тв
Caden Noonkester	4	164	41.0	49	2	0
Totals:	4	164	41.0	49	2	0

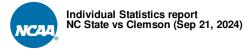
RETURNS	Punt				Kickof	f	Intercept			
	No	Yds	Lg	No	Yds	Lg	No	Yds	Lg	
Jalen Coit	2	27	16	0	0	0	0	0	0	
Totals:	2	27	16	0	0	0	0	0	0	

FIELD GOALS	Qtr	Tim	е	Dist	Re	sult
Kanoah Vinesett	2nd	13:25		48	MIS	SED
KICKOFFS	No.	Yard	s	Avg	тв	OB
Collin Smith	6	390		65.0	6	0
ALL-PURPOSE	Rush	Rcv	KR	PR	IR	Total
Kendrick Raphael	94	0	0	0	0	94
Justin Joly	0	72	0	0	0	72
Jordan Waters	35	19	0	0	0	54
Kevin "KC" Concepcion	4	40	0	0	0	44
FUMBLES					-	

CLEMSON

RUSHING		I	No.	Ga	ain	Los	s I	Net	TD) Lg	I	Avg
Phil Mafah			7	1(07	0	•	107	1	38	;	15.3
Cade Klubnik			4	7	70	0		70	1	55	;	17.5
Jay Haynes			8	4	12	0		42	1	19)	5.2
Cole Turner			1	1	8	0		18	1	18	;	18.0
Trent Pearman			2	1	5	0		15	0	9		7.5
Keith Adams Jr.			3	1	3	0		13	0	6		4.3
Jarvis Green			2	ļ	5	0		5	0	3		2.5
David Eziomume			2	4	4	2		2	0	4		1.0
Wise Segars Jr.			1	1	2	0		2	0	2		2.0
TEAM			1	(0	1		-1	0	0		-1.0
Christopher Vizzina			2	(0	4		-4	0	0		-2.0
· · · · ·	Total	s:	33	2	76	7	:	269	4	55	;	8.2
PASSING			C	;-A-	-1	Yds	;	TD	Lo	ong	S	ack
Cade Klubnik			16	-24	I-0	209)	3	4	40		0
Christopher Vizzina			4	-7-	0	41		0		19		1
Trent Pearman			1	-2-	0	4		0		4		0
TEAM			0)-1-(0	0		0		0		0
	Tota	als:	21	-34	I-0	254		3	4	40		1
RECEIVING			ТА	R	No.	Ya	rds	; Y/	AC	TD	L	ong
Adam Randall			6		5	6	69	3	6	1		25
Antonio Williams			6		3	3	89		1	2		31
Phil Mafah			3		3	1	5	2	.4	0		8
Troy Stellato			4		2	3	8	2	9	0		25
Jake Briningstool			2		2	2	29	2	4	0		18
Jay Haynes			2		2	1	7	2	1	0		9
T.J. Moore			2		1	4	0	8	3	0		40
Josh Sapp			1		1		4	(C	0		4
Jackson Crosby			1		1		4	(C	0		4
Bryant Wesco Jr.			2		1	-	1	:	3	0		0
Cole Turner			1		0		0	(C	0		0
Tyler Brown			1		0		0	(C	0		0
Charlie Johnson			1		0		0	(C	0		0
	Tota	als:	32	2	21	2	54	14	46	3		40
PUNTING			No		Yds		/g	Lo	ng	In20)	тв
Aidan Swanson			3		117	39	0.0	4	2	1		0
Jack Smith			2		74	37	.0	3	7	1		0
	Tota	als:	5		191	38	.2	4	2	2		0
RETURNS		Pur	nt			Kick	off	:		Inter	ce	•
	No	Yd	s L	g	No	Yd	s	Lg	No	y Yo	ls	Lg
Antonio Williams	1	21	2	21	0	0		0	0			0
Ashton Hampton	0	0	(0	0	0		0	1	5	3	53
Totals:	1	21	1	1	0	0		0	1	5		53
FIELD GOALS			1	tr	1	Time	1	Di		1		ult
Nolan Hauser				nd		00:00)	2		1		DD
KICKOFFS			No			ards	-	Avg		ТВ	-	OB
Robert Gunn III			9			585		65.0		9	L	0
ALL-PURPOSE			r	sh		- T	KR	- T		IR		otal
Phil Mafah)7 '0		5	0	0		0		122
Cade Klubnik				0		0	0	0		0		70
Adam Randall Antonio Williams))		i9	0	2		0		69 60
				5	3	9	0	2	1	0		60





NC State - CJ Bailey 1-1,Kevin "KC" Concepcion 1-1 Clemson - None





FULL GAME	NCST	CLEM
FIRST DOWNS	25	24
Rushing	9	14
Passing	12	9
Penalty	4	1
NET YARDS RUSHING	183	269
Rushing Attempts	38	33
Average Per Rush	4.8	8.2
Rushing Touchdowns	3	4
Yards Gained Rushing	218	276
Yards Lost Rushing	35	7
NET YARDS PASSING	257	254
Completions-Attempts-Int	20-31-1	21-34-0
Average Per Attempt	8.3	7.5
Average Per Completion	12.8	12.1
Passing Touchdowns	2	3
TOTAL OFFENSE YARDS	440	523
Total offense plays	69	67
Average Gain Per Play	6.4	7.8
Fumbles: Number-Lost	2-2	0-0
Penalties: Number-Yards	4-28	6-71
PUNTS-YARDS	4-164	5-191
Average Yards Per Punt	41.0	38.2
Net Yards Per Punt	35.8	32.8
Inside 20	2	2
50+ Yards	0	0
Touchbacks	0	0
Fair catch	2	3
KICKOFF-YARDS	6-390	9-585
Average Yards Per Kickoff	65.0	65.0
Net Yards Per Kickoff	40	40
Touchbacks	6	40 9
Fair Catch Yards	0	9
Punt returns: Number-Yards-TD	2-27-0	1-21-0
Average Per Return Kickoff returns: Number-Yds-TD	13.5	21.0
	0-0-0	0-0-0
Average Per Return	0.0	0.0
Interceptions: Number-Yds-TD	0-0-0	1-53-1
Fumble Returns: Number-Yds-TD	0-0-0	1-2-0
Miscellaneous Yards	0	0
Possession Time	33:11	26:49
1st Quarter	09:43	05:17
2nd Quarter	08:06	06:54
3rd Quarter	07:08	07:52
4th Quarter	08:14	06:46
Third-Down Conversions	2-10	3-10
Fourth-Down Conversions	1-2	0-0
Red-Zone Scores-Chances	4-4	5-5
Touchdowns	4	4
Field goals	0	1
Sacks By: Number-Yards	1-3	2-23
PAT Kicks	5-5	8-8
2Pts Conversions	0-0	0-0
Field Goals	0-1	1-1
Points off Turnover	0	14





FULL GAME

#	Name		Solo	Ast	Total	Sacks-Yds	TFL-Yds	FF	FR-Yds	Int-Yds	BrUp	Blks	QBH
10	Caden Fordham		5	3	8	0.0-0	0.0-0	0	0-0	0-0	0	0	1
5	DK Kaufman		4	2	6	0.0-0	1.0-1	0	0-0	0-0	0	0	0
0	Sean Brown		3	2	5	1.0-3	1.0-3	0	0-0	0-0	0	0	0
3	Aydan White		2	3	5	0.0-0	0.0-0	0	0-0	0-0	1	0	0
8	Devon Betty		3	1	4	0.0-0	0.0-0	0	0-0	0-0	0	0	0
2	Brandon Cisse		3	1	4	0.0-0	0.0-0	0	0-0	0-0	2	0	0
11	Ja'Had Carter		2	2	4	0.0-0	0.0-0	0	0-0	0-0	0	0	0
7	Bishop Fitzgerald		2	2	4	0.0-0	1.0-1	0	0-0	0-0	0	0	0
36	Kelvon McBride		3	0	3	0.0-0	0.0-0	0	0-0	0-0	0	0	0
97	Noah Potter		2	1	3	0.0-0	0.0-0	0	0-0	0-0	1	0	0
6	Corey Coley		2	0	2	0.0-0	0.0-0	0	0-0	0-0	0	0	0
14	Renté Hinton		2	0	2	0.0-0	0.0-0	0	0-0	0-0	0	0	0
16	Devon Marshall		1	0	1	0.0-0	0.0-0	0	0-0	0-0	0	0	0
52	Chazz Wallace		1	0	1	0.0-0	1.0-2	0	0-0	0-0	0	0	0
22	Jackson Vick		1	0	1	0.0-0	0.0-0	0	0-0	0-0	0	0	0
44	Brandon Cleveland		0	1	1	0.0-0	0.0-0	0	0-0	0-0	0	0	0
88	Isaiah Shirley		0	1	1	0.0-0	0.0-0	0	0-0	0-0	0	0	0
27	Jayland Parker		0	1	1	0.0-0	0.0-0	0	0-0	0-0	0	0	0
34	Kamal Bonner		0	0	0	0.0-0	0.0-0	0	0-0	0-0	0	0	1
		Totals	36	20	56	1.0-3	4.0-7	0	0-0	0-0	4	0	2

CLEMSON

#	Name		Solo	Ast	Total	Sacks-Yds	TFL-Yds	FF	FR-Yds	Int-Yds	BrUp	Blks	QBH
47	Sammy Brown		6	2	8	0.0-0	4.0-6	0	0-0	0-0	1	0	0
0	Barrett Carter		4	3	7	0.0-0	1.0-5	0	0-0	0-0	0	0	0
9	R.J. Mickens		3	4	7	0.0-0	0.0-0	0	0-0	0-0	0	0	0
2	Shelton Lewis		3	3	6	0.0-0	0.0-0	0	0-0	0-0	0	0	0
17	Wade Woodaz		4	1	5	0.0-0	0.0-0	0	0-0	0-0	0	0	2
3	T.J. Parker		3	2	5	2.0-23	2.0-23	1	0-0	0-0	0	0	0
22	Dee Crayton		1	3	4	0.0-0	0.0-0	0	0-0	0-0	0	0	0
10	Jeadyn Lukus		2	1	3	0.0-0	0.0-0	0	0-0	0-0	0	0	0
20	Avieon Terrell		2	1	3	0.0-0	0.0-0	1	1-2	0-0	0	0	0
7	Khalil Barnes		1	2	3	0.0-0	0.0-0	0	0-0	0-0	0	0	0
1	Branden Strozier		2	0	2	0.0-0	0.0-0	0	0-0	0-0	0	0	0
24	Tyler Venables		1	1	2	0.0-0	0.0-0	0	0-0	0-0	1	0	0
15	Jahiem Lawson		0	2	2	0.0-0	0.5-1	0	0-0	0-0	0	0	0
5	Sherrod Covil Jr.		1	0	1	0.0-0	0.0-0	0	0-0	0-0	0	0	1
99	A.J. Hoffler		1	0	1	0.0-0	0.0-0	0	0-0	0-0	0	0	0
18	Kylon Griffin		1	0	1	0.0-0	0.0-0	0	0-0	0-0	0	0	0
93	Caden Story		1	0	1	0.0-0	0.0-0	0	0-0	0-0	0	0	0
25	Ricardo Jones		1	0	1	0.0-0	0.0-0	0	0-0	0-0	0	0	0
35	Austin Randall		1	0	1	0.0-0	0.0-0	0	0-0	0-0	0	0	0
8	Tré Williams		0	1	1	0.0-0	0.0-0	0	0-0	0-0	0	0	0
55	Payton Page		0	1	1	0.0-0	0.5-1	0	0-0	0-0	0	0	0
90	Stephiylan Green		0	1	1	0.0-0	0.0-0	0	0-0	0-0	0	0	0
16	Ronan Hanafin		0	1	1	0.0-0	0.0-0	0	0-0	0-0	0	0	0
34	Armon Mason		0	1	1	0.0-0	0.0-0	0	0-0	0-0	0	0	1
42	Hevin Brown-Shuler		0	1	1	0.0-0	0.0-0	0	0-0	0-0	0	0	0
14	Rob Billings		0	1	1	0.0-0	0.0-0	0	0-0	0-0	0	0	0
23	Ashton Hampton		0	0	0	0.0-0	0.0-0	0	0-0	1-53	0	0	0
44	Cade Denhoff		0	0	0	0.0-0	0.0-0	0	1-0	0-0	0	0	0
		Totals	38	32	70	2.0-23	8.0-36	2	2-2	1-53	2	0	4





NC STATE

Pos	##	OFFENSE	Pos	##	OFFENSE
WR	10	Concepcion, Kevin "KC"	WR	0	Williams, Antonio
TE	15	Joly, Justin	WR	10	Stellato, Troy
QB	16	Bailey, CJ	WR	12	Wesco Jr., Bryant
WR	4	Collins, Dacari	QB	2	Klubnik, Cade
TE	49	Mitchell, Reid	OC	53	Linthicum, Ryan
OL	52	McKay, Timothy	OL	64	Parks, Walker
OL	56	Correll, Zeke	RB	7	Mafah, Phil
OL	65	Peak, Jacarrius	OL	71	Leigh, Tristan
RB	7	Waters, Jordan	OL	74	Tate, Marcus
OL	74	Belton, Anthony	OL	78	Miller, Blake
OL	75	Carter, Jr., Anthony	TE	9	Briningstool, Jake
Pos	##	DEFENSE	Pos	##	DEFENSE
LB	0	Brown, Sean	LB	0	Carter, Barrett
DL	0 1	Brown, Sean Vann, Davin	LB CB	0 10	Carter, Barrett Lukus, Jeadyn
DL	1	Vann, Davin	CB	10	Lukus, Jeadyn
DL LB	1 10	Vann, Davin Fordham, Caden	CB LB	10 17	Lukus, Jeadyn Woodaz, Wade
DL LB S	1 10 11	Vann, Davin Fordham, Caden Carter, Ja'Had	CB LB DT	10 17 19	Lukus, Jeadyn Woodaz, Wade Capehart, DeMonte
DL LB S DE	1 10 11 13	Vann, Davin Fordham, Caden Carter, Ja'Had Price, Travali	CB LB DT CB	10 17 19 2	Lukus, Jeadyn Woodaz, Wade Capehart, DeMonte Lewis, Shelton
DL LB S DE CB	1 10 11 13 2	Vann, Davin Fordham, Caden Carter, Ja'Had Price, Travali Cisse, Brandon	CB LB DT CB CB	10 17 19 2 20	Lukus, Jeadyn Woodaz, Wade Capehart, DeMonte Lewis, Shelton Terrell, Avieon
DL LB S DE CB DB	1 10 11 13 2 3	Vann, Davin Fordham, Caden Carter, Ja'Had Price, Travali Cisse, Brandon White, Aydan	CB LB DT CB CB DE	10 17 19 2 20 3	Lukus, Jeadyn Woodaz, Wade Capehart, DeMonte Lewis, Shelton Terrell, Avieon Parker, T.J.
DL LB S DE CB DB DT	1 10 11 13 2 3 44	Vann, Davin Fordham, Caden Carter, Ja'Had Price, Travali Cisse, Brandon White, Aydan Cleveland, Brandon	CB LB DT CB CB DE DE DE	10 17 19 2 20 3 44	Lukus, Jeadyn Woodaz, Wade Capehart, DeMonte Lewis, Shelton Terrell, Avieon Parker, T.J. Denhoff, Cade

CLEMSON

NC State

0-Raphael, Kendrick, 12-Thomas, Lex, 14-Hinton, Renté, 15-Cooley, Tamarcus TMac, 16-Marshall, Devon, 20-Smothers, Hollywood, 21-Coit, Jalen, 22-Vick, Jackson, 25-Johnson, Darius, 27-Parker, Jayland, 27-Locklear, Ashton, 28-Jones, II, Demarcus, 3-Poole, Jordan, 30-Crowell, Isaiah, 34-Bonner, Kamal, 36-McBride, Kelvon, 4-Hibbler, Red, 47-McCabe, Matt, 49-Hollingsworth, Aiden, 5-Rogers, Noah, 52-Wallace, Chazz, 54-Erickson, Val, 6-Grimes, Wesley, 6-Coley, Corey, 69-Jaramillo, Dawson, 72-Hill, Sean, 76-Matan, Patrick, 79-Smith, Kamen, 80-Anderson, Terrell, 82-Jackson, Keenan, 84-Baldwin, Jakolbe, 87-Daniels, Dante, 88-Shirley, Isaiah, 90-Smith, Collin, 92-Arias, Aiden, 94-Vinesett, Kanoah, 95-Mann, Jake, 97-Potter, Noah, 98-Noonkester, Caden, 99-Jackson, DJ

Clemson

1-Strozier, Branden, 1-Moore, T.J., 11-Woods, Peter, 14-Pearman, Trent, 14-Billings, Rob, 15-Tyson, Paul, 15-Lawson, Jahiem, 16-Hanafin, Ronan, 17-Vizzina, Christopher, 18-Kelley, Misun, 18-Griffin, Kylon, 19-Adams Jr., Keith, 21-Green, Jarvis, 22-Turner, Cole, 22-Crayton, Dee, 23-Streko, Peyton, 23-Hampton, Ashton, 24-Venables, Tyler, 24-Eziomume, David, 25-Jones, Ricardo, 26-Haynes, Jay, 27-Dixon, Noah, 29-Mankaka, Michael, 3-Johnson, Noble, 30-Webb, Kylen, 31-Wilkinson, Joe, 31-Rigby, Tristen, 32-Segars Jr., Wise, 32-Anderson, Jamal, 33-Batt, Griffin, 34-Mason, Armon, 35-Randall, Austin, 38-Nearn, Peter, 38-Gunn III, Robert, 39-Swanson, Aidan, 39-McAtee, Bubba, 42-Brown-Shuler, Hevin, 44-Pope, Banks, 45-Florenzo, Philip, 45-Burley, Vic, 47-Brown, Sammy, 48-Smith, Walt, 49-Mayo, Darien, 5-Sapp, Josh, 5-Covil Jr., Sherrod, 50-Cothran, Fletcher, 52-Thurmon, Elyjah, 55-Sewell, Harris, 58-Caspersen, Holden, 6-Brown, Tyler, 62-Smith, Bryce, 67-Brooks, Nathan, 68-Boggs, Will, 69-Judy, Sam, 70-Johnstone, Mason, 75-Howard, Trent, 76-Wade, Mason, 77-O'Connell, Ronan, 79-Norris, Jake, 8-Williams, Tré, 8-Randall, Adam, 81-Hauser, Nolan, 82-Crosby, Jackson, 83-Earle, Hampton, 84-Dixon, Markus, 85-Johnson, Charlie, 88-Swinney, Clay, 89-Smith, Jack, 89-Jackson, Zach, 90-Green, Stephiylan, 92-Matthews, Levi, 93-Story, Caden, 94-Pendergrass, Chapman, 96-Scott, Jaheim, 99-Hoffler, A.J.





NC STATE

			Drive Started			Drive Ende	ed	Cons	umed
Team	Qtr	Spot	Time	Obtained	Spot	Time	How lost	PI - Yds	TOP
NCST	1st	NCST25	13:29	Kickoff	CLEM42	09:30	Punt	6 - 33	03:59
NCST		NCST25	07:56	Kickoff	NCST18	07:12	Fumble	27	00:44
NCST		NCST25	05:07	Kickoff	NCST40	02:15	Fumble	5 - 15	02:52
NCST		NCST25	02:08	Kickoff	CLEM31	13:25	Missed FG	7 - 44	03:43
NCST	2nd	NCST29	12:02	Punt	CLEM00	07:25	*TOUCHDOWN	9 - 71	04:37
NCST		NCST25	05:53	Kickoff	NCST47	04:27	Punt	4 - 22	01:26
NCST		NCST25	01:15	Kickoff	NCST08	00:47	Punt	317	00:28
NCST	3rd	NCST25	15:00	Kickoff	CLEM45	12:12	Downs	6 - 30	02:48
NCST		NCST25	09:07	Kickoff	CLEM00	06:38	*TOUCHDOWN	4 - 75	02:29
NCST		NCST06	03:52	Punt	NCST04	02:46	Punt	32	01:06
NCST		NCST32	00:45	Punt	NCST32	00:32	Interception	1 - 0	00:13
NCST		NCST25	00:32	Kickoff	CLEM00	12:07	*TOUCHDOWN	6 - 75	03:25
NCST	4th	NCST48	10:00	Punt	CLEM00	08:21	*TOUCHDOWN	4 - 52	01:39
NCST		NCST13	03:47	Punt	CLEM00	00:05	*TOUCHDOWN	10 - 87	03:42
NC State			Q1	Q2	Q3	Q4	H1	H2	Total
Time of pos	ssession		09:43	08:06	07:08	08:14	17:49	15:22	33:11
3rd down co	onversions		0-3	1-3	0-2	1-2	1-6	1-4	2-10
Average fie	d position		NCST25	NCST26	NCST23	NCST31	NCST26	NCST25	NCST25
4th down co	onversions		0-0	0-0	0-1	1-1	0-0	1-2	1-2

CLEMSON

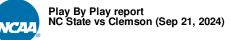
			Drive Sta	rted		Drive Er	nded	Con	sumed
Team	Qtr	Spot	Time	Obtained	Spot	Time	How lost	PI - Yds	TOP
CLEM	1st	CLEM25	15:00	Kickoff	NCST00	13:29	*TOUCHDOWN	4 - 75	01:31
CLEM		CLEM09	09:30	Punt	NCST00	07:56	*TOUCHDOWN	6 - 91	01:34
CLEM		NCST18	07:12	Fumble	NCST00	05:07	*TOUCHDOWN	5 - 18	02:05
CLEM		NCST38	02:15	Fumble	NCST00	02:08	*TOUCHDOWN	1 - 38	00:07
CLEM	2nd	CLEM31	13:25	FieldGoalMissed	CLEM34	12:02	Punt	3 - 3	01:23
CLEM		CLEM25	07:25	Kickoff	NCST00	05:53	*TOUCHDOWN	5 - 75	01:32
CLEM		CLEM11	04:27	Punt	NCST00	01:15	*TOUCHDOWN	9 - 89	03:12
CLEM		NCST27	00:47	Punt	NCST03	00:00	*FIELD GOAL	7 - 24	00:47
CLEM	3rd	CLEM45	12:12	Downs	NCST00	09:07	*TOUCHDOWN	7 - 54	03:05
CLEM		CLEM25	06:38	Kickoff	NCST48	03:52	Punt	6 - 27	02:46
CLEM		CLEM47	02:46	Punt	CLEM46	00:45	Punt	31	02:01
CLEM	4th	CLEM25	12:07	Kickoff	CLEM26	10:00	Punt	3 - 1	02:07
CLEM		CLEM25	08:21	Kickoff	NCST50	03:47	Punt	8 - 25	04:34
CLEM		CLEM25	00:05	Kickoff	CLEM24	00:00	End of half	11	00:05
Clemson	Clemson		Q1	Q2	Q3	Q4	H1	H2	Total
Time of po	ossession		05:17	06:54	07:52	06:46	12:11	14:38	26:49
3rd down o	conversion	s	2-2	0-2	0-3	1-3	2-4	1-6	3-10
Average fi	eld positio	n	CLEM45	CLEM35	CLEM39	CLEM25	CLEM40	CLEM32	CLEM36
4th down conversions			0-0	0-0	0-0	0-0 0-0		0-0	0-0





			Drive S	tarted		Drive E	nded	Consumed		
Team	Qtr	Spot	Time	Obtained	Spot	Time	How lost	PI - Yds	TOP	
CLEM	1st	CLEM25	15:00	Kickoff	NCST00	13:29	*TOUCHDOWN	4 - 75	01:31	
NCST		NCST25	13:29	Kickoff	CLEM42	09:30	Punt	6 - 33	03:59	
CLEM		CLEM09	09:30	Punt	NCST00	07:56	*TOUCHDOWN	6 - 91	01:34	
NCST		NCST25	07:56	Kickoff	NCST18	07:12	Fumble	27	00:44	
CLEM		NCST18	07:12	Fumble	NCST00	05:07	*TOUCHDOWN	5 - 18	02:05	
NCST		NCST25	05:07	Kickoff	NCST40	02:15	Fumble	5 - 15	02:52	
CLEM		NCST38	02:15	Fumble	NCST00	02:08	*TOUCHDOWN	1 - 38	00:07	
NCST		NCST25	02:08	Kickoff	CLEM31	13:25	Missed FG	7 - 44	03:43	
CLEM	2nd	CLEM31	13:25	FieldGoalMissed	CLEM34	12:02	Punt	3 - 3	01:23	
NCST		NCST29	12:02	Punt	CLEM00	07:25	*TOUCHDOWN	9 - 71	04:37	
CLEM		CLEM25	07:25	Kickoff	NCST00	05:53	*TOUCHDOWN	5 - 75	01:32	
NCST		NCST25	05:53	Kickoff	NCST47	04:27	Punt	4 - 22	01:26	
CLEM		CLEM11	04:27	Punt	NCST00	01:15	*TOUCHDOWN	9 - 89	03:12	
NCST		NCST25	01:15	Kickoff	NCST08	00:47	Punt	317	00:28	
CLEM		NCST27	00:47	Punt	NCST03	00:00	*FIELD GOAL	7 - 24	00:47	
NCST	3rd	NCST25	15:00	Kickoff	CLEM45	12:12	Downs	6 - 30	02:48	
CLEM		CLEM45	12:12	Downs	NCST00	09:07	*TOUCHDOWN	7 - 54	03:05	
NCST		NCST25	09:07	Kickoff	CLEM00	06:38	*TOUCHDOWN	4 - 75	02:29	
CLEM		CLEM25	06:38	Kickoff	NCST48	03:52	Punt	6 - 27	02:46	
NCST		NCST06	03:52	Punt	NCST04	02:46	Punt	32	01:06	
CLEM		CLEM47	02:46	Punt	CLEM46	00:45	Punt	31	02:01	
NCST		NCST32	00:45	Punt	NCST32	00:32	Interception	1 - 0	00:13	
NCST		NCST25	00:32	Kickoff	CLEM00	12:07	*TOUCHDOWN	6 - 75	03:25	
CLEM	4th	CLEM25	12:07	Kickoff	CLEM26	10:00	Punt	3 - 1	02:07	
NCST		NCST48	10:00	Punt	CLEM00	08:21	*TOUCHDOWN	4 - 52	01:39	
CLEM		CLEM25	08:21	Kickoff	NCST50	03:47	Punt	8 - 25	04:34	
NCST		NCST13	03:47	Punt	CLEM00	00:05	*TOUCHDOWN	10 - 87	03:42	
CLEM		CLEM25	00:05	Kickoff	CLEM24	00:00	End of half	11	00:05	





1st Quarter

NC State wins toss and defers; CLE will receive; NCS will defend East end-zone. (15:00) #90 C.Smith kickoff 65 yards to the CLEM00, Touchback. Clemson drive starts at 15:00 1-10 CLEM25 (14:53) No Huddle-Shotgun #2 C.Klubnik pass complete short right to #0 A.Williams caught at CLEM30, for 6 yards to the

NC State 0, Clemson 7.								
	NCST03	#81 N.Hauser kick attempt good (H: #88 C.Swinney, LS: #58 H.Caspersen).						
		DOWN.						
10	CLEM45	(13:35) No Huddle-Shotgun #2 C.Klubnik rush middle for 55 yards gain to the NCST00 TOUCHDOWN, clock 13:29, 1ST	R2					
		DOWN.						
1	CLEM34	(13:58) No Huddle-Shotgun #7 P.Mafah rush middle for 11 yards gain to the CLEM45 (#3 A.White; #11 J.Carter), 1ST	R1					
		CLEM34 (#6 C.Coley), out of bounds.						
4	CLEM31	(14:32) No Huddle-Shotgun #2 C.Klubnik pass complete short right to #7 P.Mafah caught at CLEM34, for 3 yards to the						
		CLEM31 (#3 A.White).						

		NC State 0, Clemson 7.	
		4 plays, 75 yards, 01:31	
	toto drivo	(13:29) #38 R.Gunn III kickoff 65 yards to the NCST00, Touchback. starts at 13:29	
		(13:29) Shotgun #16 C.Bailey pass complete short right to #7 J.Waters caught at NCST27, for 14 yards to the NCST39 (#2	D1
		S.Lewis), out of bounds, 1ST DOWN.	ГТ
		(12:52) Shotgun #16 C.Bailey pass complete short right to #10 K.Concepcion caught at NCST45, for 7 yards to the NCST46 (#9 R.Mickens), out of bounds.	
2-3 1-10	CLEM45	(12:17) Shotgun #7 J.Waters rush middle for 9 yards gain to the CLEM45 (#2 S.Lewis; #10 J.Lukus), 1ST DOWN. (11:39) Shotgun #16 C.Bailey rush right for 3 yards gain to the CLEM42 (#3 T.Parker).	R2
2-7	CLEM42	(10:59) Shotgun #0 K.Raphael rush left for 0 yards to the CLEM42 (#0 B.Carter).	
		(10:12) Shotgun #16 C.Bailey rush middle for 0 yards to the CLEM42 (#8 T.Williams; #3 T.Parker).	
4-7		(09:29) #98 C.Noonkester punt 33 yards to the CLEM09 fair catch by #0 A.Williams at CLEM09. 6 plays, 33 yards, 03:59	
		starts at 09:30	
1-10 2-10	CLEM09 CLEM09	(09:29) No Huddle-Shotgun #2 C.Klubnik pass incomplete short left to #12 B.Wesco Jr. thrown to CLEM14. (09:26) No Huddle-Shotgun #7 P.Mafah rush left for 34 yards gain to the CLEM43 (#5 D.Kaufman), out of bounds, 1ST DOWN.	R3
1-10		(09:02) No Huddle-Shotgun #7 P.Mafah rush middle for 4 yards gain to the CLEM47 (#8 D.Betty).	
2-6	CLEM47	(08:41) No Huddle-Shotgun #2 C.Klubnik pass complete short middle to #9 J.Briningstool caught at NCST46, for 18 yards to the NCST35 (#7 B.Fitzgerald; #11 J.Carter), 1ST DOWN.	P4
1-10	NCST35	(08:19) No Huddle-Shotgun #2 C.Klubnik pass complete short right to #7 P.Mafah caught at NCST40, for 4 yards to the NCST31 (#10 C.Fordham).	
2-6	NCST31	(08:03) No Huddle-Shotgun #2 C.Klubnik pass complete deep right to #0 A.Williams caught at NCST00, for 31 yards to the	P5
		NCST00 TOUCHDOWN, clock 07:56, 1ST DOWN.	
r	NCST03	#81 N.Hauser kick attempt good (H: #88 C.Swinney, LS: #58 H.Caspersen).	
		NC State 0, Clemson 14.	
		6 plays, 91 yards, 01:34	
NC S	tate drive	(07:56) #38 R.Gunn III kickoff 65 yards to the NCST00, Touchback. starts at 07:56	
		(07:55) Shotgun #7 J.Waters rush middle for 5 yards gain to the NCST30 (#0 B.Carter; #17 W.Woodaz).	
		(07:18) Shotgun #16 C.Bailey sacked for loss of 12 yards to the NCST18 (#3 T.Parker), fumble by #16 C.Bailey recovered	
		by CLÉM #44 C.Denhoff at NCST18, End Of Play.	
		2 plays, -7 yards, 00:44	
		starts at 07:12	
	NCST18	(07:10) No Huddle-Shotgun #26 J.Haynes rush middle for 1 yard gain to the NCST17 (#8 D.Betty).	
2-9		(06:41) No Huddle-Shotgun #2 C.Klubnik pass complete short right to #10 T.Stellato caught at NCST04, for 13 yards to the NCST04, End Of Play, 1ST DOWN.	P6
		(06:17) No Huddle-Shotgun #26 J.Haynes rush middle for 2 yards gain to the NCST02 (#0 S.Brown; #44 B.Cleveland).	
	NCST02		
3-G	NCS102	(05:10) No Huddle-Shotgun #2 C.Klubnik pass complete short left to #0 A.Williams caught at NCST00, for 2 yards to the	
	NCSTOS	NCST00 TOUCHDOWN, clock 05:07.	
	1100103	#81 N.Hauser kick attempt good (H: #88 C.Swinney, LS: #58 H.Caspersen). NC State 0, Clemson 21.	
L		5 plays, 18 yards, 02:05	
		(05:07) #38 R.Gunn III kickoff 65 yards to the NCST00, Touchback.	
NC S	tate drive	starts at 05:07	
1-10	NCST25	(05:07) Shotgun #20 H.Smothers rush middle for 2 yards loss to the NCST23 (#55 P.Page; #15 J.Lawson).	
		(04:21) Shotgun #16 C.Bailey pass complete short right to #82 K.Jackson caught at NCST38, for 15 yards to the NCST38,	P3
		Ènd Of Play, 1ST DOWN.	
	NCST38		
2-8	NCST40		
3-13	NCST35	fumbled by #10 K.Concepcion at NCST42 forced by #20 A.Terrell recovered by ČLEM #20 A.Terrell at NCST40 #20 A.Terrell return 2 yards to the NCST38, out of bounds at NCST38 PENALTY CLEM Personal Foul offsetting.	
01		5 plays, 15 yards, 02:52	
		starts at 02:15 (02:08) No Huddle-Shotgun #7 P.Mafah rush left for 38 yards gain to the NCST00 TOUCHDOWN, clock 02:08, 1ST	R7
	NOCTOO	DOWN.	
	NC2103	#81 N.Hauser kick attempt good (H: #88 C.Swinney, LS: #58 H.Caspersen).	



1 plays, 38 yards, 00:07 (02:08) #38 R.Gunn III kickoff 65 yards to the NCST00, Touchback.

NC State drive starts at 02:08

1-10 NCST25 (02:08) Shotgun #7 J.Waters rush middle for 3 yards gain to the NCST28 (#3 T.Parker; #9 R.Mickens) PENALTY NCST Holding (#54 V.Erickson) 10 yards from NCST28 to NCST18. (01:32) Shotgun #16 C.Bailey pass complete short left to #15 J.Joly caught at NCST29, for 36 yards to the CLEM46 (#5

2-17 NCST18 P4 S.Covil Jr.), 1ST DOWN.

(00:55) Shotgun #16 C.Bailey pass complete short left to #4 D.Collins caught at CLEM33, for 13 yards to the CLEM33 (#20 P5 1-10 CLEM46 À.Terrell), 1ST DOWN.

1-10 CLEM33 (00:16) Shotgun #7 J.Waters rush left for 1 yard gain to the CLEM32 (#20 A.Terrell; #15 J.Lawson).

		Time 1st Downs					Conve	ersions			
Summary	Score	Poss	R	Р	Х	Т	3rd	4td	Rushing	Passing	Penalties
NC State	0	09:43	1	4	0	5	0-2	0-0	11-4	6-6-0-90	1-10
Clemson	28	05:17	4	3	0	7	2-2	0-0	8-145	7-8-0-77	0-0





FIRST QUARTER								NCST				CLE	N	
Score								0				28		
FIRST DOWNS								5				7		
RUSHES-YARDS (NET)								11-4				8-14	5	
PASSING YDS (NET)								90				77		
Passes Cmp-Att-Int								6-6-0				7-8-0)	
TOTAL OFFENSE PLA	YS-YAF	rds						17-94				16-22	2	
Fumble Returns-Yards								0-0				1-2		
Punt Returns-Yards								0-0				0-0		
Kickoff Returns-Yards								0-0				0-0		
Interception Returns-Yar	ds							0-0				0-0		
Punts (Number-Avg)								1-33.0				0-0.0)	
Fumbles-Lost								2-2				0-0		
Penalties-Yards								1-10				0-0		
Possession Time								09:43				05:17	7	
Third-Down Conversions								0 of 2				2 of 2	2	
Fourth-Down Conversion	S							0 of 0				0 of (C	
Red-Zone Scores-Chanc	es							0-0				1-1		
	Ν	NC ST	ATE						CLEM	SON				
Rushing	No.	Gain	Loss	Net T	D Lg	Avg	Rushing	No.	Gain	Loss	Net	TD	Lg	Avç
Jordan Waters	4	18	0	18	0 9	4.5	Phil Mafah	4	87	0	87	1	38	21.
Hollywood Smothers	2	2	2	0	0 2	0.0	Cade Klubnik	1	55	0	55	1	55	55.
Kendrick Raphael	1	0	0	0	0 0	0.0	Jay Haynes	3	3	0	3	0	2	1.0
CJ Bailey	4	3	17	-14	0 3	-3.5								
Passing	C-A-I	Y	ds Ti	D Lo	ong	Sack	Passing	C-A-	I Y	ds 1	D	Long	1	Sack
CJ Bailey	6-6-0	g	0 0	. :	36	1	Cade Klubnik	7-8-0)	77	2	31	-	0
Receiving	TAR	No.	Yards	YAC	TD	Long	Receiving	TAR	No.	Yards	YA	C	TD	Long
Kevin "KC" Concepcion	2	2	12	9	0	7	Antonio Williams	3	3	39	1		2	31
Justin Joly	1	1	36	25	0	36	Phil Mafah	2	2	7	9	1	0	4
Keenan Jackson	1	1	15	0	0	15	Jake Briningstool	1	1	18	1	1	0	18
Jordan Waters	1	1	14	12	0	14	Troy Stellato	1	1	13	0	1	0	13
Punting	No.	Yds	Avg	Long	In20	тв	Punting	No.	Yds	Avg	Lor	g	In20	тв
Caden Noonkester	1	33	33.0	33	1	0				•		•		
Punt Returns	No.		Yards	TD	L	.ong	Punt Returns	No.		Yards	-	ГD	L	ong
Kick Returns	No.		Yards	TD	L	.ong	Kick Returns	No.		Yards	-	ГD		ong
Tackles	UA-A	4	Total	Sac	ks	TFL	Tackles	UA-	A	Total	5	Sacks		TFL
Aydan White	1-2		3	0.	0	0.0	T.J. Parker	2-2	2	4		1.0		1.0
Caden Fordham	1-1		2	0.	0	0.0	Avieon Terrell	2-1		3		0.0		0.0
Devon Betty	2-0 2 0.0 0.0		0.0	Barrett Carter			3	0.0						
Ja'Had Carter	0-2		2	0.		0.0	Shelton Lewis	2-1		3		0.0		0.0
Qtr Time Scoring Pla														V-H
1st 13:29 CLEM - #2 (ik 55 vo	d rush (#8	1 N.Haus	er kick).	4-75, 01:31								0-7
-		-	,		<i>,.</i>	-								
1st 07:56 CLEM - #0	A.Williar	ms 31 v	d pass fr	om #2 C	Klubnik (#81 N.Haus	ser kick), 6-91, 01:34							0-14
1st 07:56 CLEM - #0 /		-												0-14 0-21



P6

PX8

R9

P10

P8

P9

R10

R11

P11

R12

R13

Play By Play report NC State vs Clemson (Sep 21, 2024) СЛЛ 2nd Quarter CLEM32 (12:02) Shotgun #0 K.Raphael rush right for 3 yards gain to the CLEM29 (#7 K.Barnes). 3-6 CLEM29 Shotgun #0 K.Raphael rush middle for 2 yards loss to the CLEM31 (#47 S.Brown) 4-8 CLEM31 #94 K. Vinesett field goal attempt from 48 yards NO GOOD (H: #98 C. Noonkester, LS: #92 A. Arias), clock 13:25, TURNOVER ON DOWNS. 7 plays, 44 yards, 03:43 Clemson drive starts at 13:25 1-10 CLEM31 No Huddle-Shotgun #2 C.Klubnik pass complete short right to #12 B.Wesco Jr. caught at CLEM27, for 1 yard loss to the CLEM30 (#7 B.Fitzgerald). 2-11 CLEM30 No Huddle-Shotgun #7 P.Mafah rush middle for 4 yards gain to the CLEM34 (#2 B.Cisse). No Huddle-Shotgun #2 C.Klubnik pass incomplete short middle to #10 T.Stellato thrown to CLEM39 broken up by #2 CLEM34 B.Cisse CLEM34 #39 A.Swanson punt 37 yards to the NCST29 fair catch by #21 J.Coit at NCST29. 3 plays, 3 yards, 01:23 NC State drive starts at 12:02 Shotgun #16 C.Bailey pass complete short left to #10 K.Concepcion caught at NCST26, for 9 yards to the NCST38 (#17 1-10 NCST29 W.Woodaz) NCST38 Shotgun #16 C.Bailey pass complete short middle to #15 J.Joly caught at NCST47, for 12 yards to the NCST50 (#9 R.Mickens), 1ST DOWN. 1-10 NCST50 Shotgun #16 C.Bailey pass incomplete short left to #10 K.Concepcion thrown to CLEM41. (10:35) Shotgun #16 C.Bailey pass complete short middle to #10 K.Concepcion caught at CLEM45, for 13 yards to the 2-10 NCST50 CLEM37 (#9 R.Mickens; #2 S.Lewis), 1ST DOWN, PENALTY CLEM Face Mask (#99 A.Hoffler) 15 yards from CLEM37 to CLEM22, 1ST DOWN. 1-10 CLEM22 (10:10) Shotgun #10 K.Concepcion rush right for 2 yards gain to the CLEM20 (#17 W.Woodaz), out of bounds. (09:32) Shotgun #16 C.Bailey rush right for 7 yards gain to the CLEM13 (#7 K.Barnes; #2 S.Lewis), out of bounds. (08:50) Shotgun #7 J.Waters rush middle for 3 yards gain to the CLEM10 (#22 D.Crayton), 1ST DOWN. 2-8 CLEM20 3-1 CLEM13 CLEM10 (08:07) Shotgun #16 C.Bailey rush middle for 5 yards gain to the CLEM05 (#90 S.Green; #9 R.Mickens). 1-G (07:28) Shotgun #16 C.Bailey pass complete short right to #7 J.Waters caught at CLEM03, for 5 yards to the CLEM00 TOUCHDOWN, clock 07:25, 1ST DOWN. 2-G CLEM05 CLEM03 #94 K.Vinesett kick attempt good (H: #98 C.Noonkester, LS: #92 A.Arias) NC State 7, Clemson 28. 9 plays, 71 yards, 04:37 (07:25) #90 C.Smith kickoff 65 yards to the CLEM00, Touchback. Clemson drive starts at 07:25 1-10 CLEM25 (07:24) No Huddle-Shotgun #2 C.Klubnik pass incomplete deep middle to #0 A.Williams thrown to NCST27 broken up by #2 B.Cisse. 2-10 CLEM25 (07:18) No Huddle-Shotgun #2 C.Klubnik pass complete deep right to #1 T.Moore caught at NCST43, for 40 yards to the NCST35 (#2 B.Cisse), 1ST DOWN. (06:44) No Huddle-Shotgun #2 C.Klubnik pass complete short left to #8 A.Randall caught at NCST30, for 12 yards to the 1-10 NCST35 NCST23 (#6 C.Coley), 1ST DOWN. 1-10 NCST23 (06:23) No Huddle-Shotgun #19 K.Adams Jr. rush left for 5 yards gain to the NCST18 (#7 B.Fitzgerald) NCST18 (05:58) No Huddle-Shotgun #22 C.Turner rush right for 18 yards gain to the NCST00 TOUCHDOWN, clock 05:53, 1ST 2 - 5DOWN. NCST03 #81 N.Hauser kick attempt good (H: #88 C.Swinney, LS: #58 H.Caspersen) NC State 7, Clemson 35. 5 plays, 75 yards, 01:32 (05:53) #38 R.Gunn III kickoff 65 yards to the NCST00, Touchback. NC State drive starts at 05:53 1-10 NCST25 (05:53) Shotgun #0 K.Raphael rush middle for 16 yards gain to the NCST41 (#0 B.Carter; #9 R.Mickens), 1ST DOWN. 1-10 NCST41 (05:14) Shotgun #16 C.Bailey pass complete short left to #10 K.Concepcion caught at NCST45, for 6 yards to the NCST47 (#10 J.Lukus), out of bounds. NCST47 (04:40) Shotgun #16 C.Bailey pass incomplete short right to #10 K.Concepcion thrown to NCST49. NCST47 (04:38) Shotgun #16 C.Bailey pass incomplete short right to #10 K.Concepcion thrown to CLEM42 QB hurried by #5 S.Covil Jr. NCST47 (04:32) #98 C.Noonkester punt 42 yards to the CLEM11 fair catch by #0 A.Williams at CLEM11. 4 plays, 22 yards, 01:26 Clemson drive starts at 04:27 (04:27) No Huddle-Shotgun #2 C.Klubnik pass complete short left to #10 T.Stellato caught at CLEM07, for 25 yards to the 1-10 CLEM11 CLEM36 (#5 D.Kaufman), out of bounds, 1ST DOWN. (03:58) No Huddle-Shotgun #2 C.Klubnik pass complete short right to #26 J.Haynes caught at CLEM33, for 8 yards to the 1-10 CLEM36 CLEM44 (#10 C.Fordham). 2-2 CLEM44 (03:37) No Huddle-Shotgun #26 J Haynes rush middle for 14 yards gain to the NCST42 (#3 A White), 1ST DOWN. 1-10 NCST42 (03:18) No Huddle-Shotgun #2 C.Klubnik rush right for 9 yards gain to the NCST33 (#3 A.White; #0 S.Brown) 2-1 NCST33 (02:47) No Huddle-Shotgun #26 J.Haynes rush middle for 3 yards gain to the NCST30 (#97 N.Potter), 1ST DOWN. 1-10 NCST30 (02:08) No Huddle-Shotgun #2 C.Klubnik pass incomplete short left to #22 C.Turner thrown to NCST20. (02:04) No Huddle-Shotgun #2 C.Klubnik pass incomplete short left thrown to NCST25 PENALTY NCST Offside (#1 2-10 NCST30 D.Vann) 5 yards from NCST30 to NCST25. NO PLAY. (01:56) Timeout.

2-9

3-7

4-7

2-1

2-4

3-4

4-4

- 2-5 NCST25 (01:56) No Huddle-Shotgun #19 K.Adams Jr. rush left for 6 yards gain to the NCST19 (#10 C.Fordham; #8 D.Betty), 1ST R14 DOWN. 1-10 NCST19 (01:21) No Huddle-Shotgun #2 C.Klubnik pass incomplete short right to #0 A.Williams thrown to NCST00. 2-10 NCST19 (01:22) No Huddle-Shotgun #26 J.Haynes rush middle for 19 yards gain to the NCST00 TOUCHDOWN, clock 01:15, 1ST R15
- DOWŃ. NCST03 #81 N.Hauser kick attempt good (H: #88 C.Swinney, LS: #58 H.Caspersen)
 - POWERED BY genius sports

		NC State 7, Clemson 42.	
		9 plays, 89 yards, 03:12	
		(01:15) #38 R.Gunn III kickoff 65 yards to the NCST00, Touchback.	
		starts at 01:15	
1-10	NCST25	(01:15) Shotgun #20 H.Smothers rush middle for 2 yards gain to the NCST27 (#0 B.Carter). (01:09) Timeout by CLE.	
2-8	NCST27	(01:09) Shotgun #16 C.Bailey pass incomplete short middle to #10 K.Concepcion thrown to NCST31 QB hurried by #17 W.Woodaz.	
3-8	NCST27	(01:05) Shotgun #16 C.Bailey sacked for loss of 11 yards to the NCST16 (#3 T.Parker) PENALTY NCST UNS: Unsportsmanlike Conduct (#74 A.Belton) 8 yards from NCST16 to NCST08. (00:54) Timeout by CLE.	
4-27	NCST08	(00:52) #98 C.Noonkester punt 40 yards to the NCST48 #0 A.Williams return 21 yards to the NCST27 (#8 D.Betty). 3 plays, -17 yards, 00:28	
Clem	son drive	starts at 00:47	
1-10	NCST27	(00:47) No Huddle-Shotgun #2 C.Klubnik pass complete short right to #9 J.Briningstool caught at NCST29, for 11 yards to the NCST16 (#16 D.Marshall), 1ST DOWN.	P16
1-10	NCST16	(00:25) No Huddle-Shotgun #2 C.Klubnik pass complete short left to #7 P.Mafah caught at NCST23, for 8 yards to the NCST08 (#11 J.Carter), out of bounds. (00:18) Timeout by NCS.	
2-2	NCST08	(00:18) No Huddle-Shotgun #7 P.Mafah rush middle for 5 yards gain to the NCST03 (#10 C.Fordham), 1ST DOWN.	R17
1-G	NCST03		
2-G	NCST03	(00:06) No Huddle-Shotgun #2 C.Klubnik pass incomplete short left to #8 A.Randall thrown to NCST00. (00:06) Timeout by NCS.	
3-G	NCST03	(00:05) No Huddle-Shotgun #2 C.Klubnik pass incomplete short middle thrown to NCST00.	
4-G	NCST03	(00:00) #81 N.Hauser field goal attempt from 20 yards GOOD (H: #88 C.Swinney, LS: #58 H.Caspersen), clock 00:00 PENALTY NCST Illegal Formation declined.	
		NC State 7, Clemson 45.	
		7 plays, 24 yards, 00:47	

		Time		1st D	owns		Conve	ersions			
Summary	Score	Poss	R	Р	Х	т	3rd	4td	Rushing	Passing	Penalties
NC State	7	08:06	2	3	1	6	1-4	0-0	9-25	5-9-0-45	2-13
Clemson	17	06:54	6	4	0	10	0-2	0-0	9-83	7-14-0-103	1-15





7-17

SECOND QUARTER									NCST				CLEN	Λ	
Score									7				17		
FIRST DOWNS									6				10		
RUSHES-YARDS (NET))								9-25				9-83		
PASSING YDS (NET)									45				103		
Passes Cmp-Att-Int									5-9-0				7-14-	0	
TOTAL OFFENSE PLA	YS-YAF	rds							18-70				23-18	6	
Fumble Returns-Yards									0-0				0-0		
Punt Returns-Yards									0-0				1-21		
Kickoff Returns-Yards									0-0				0-0		
Interception Returns-Yar	rds								0-0				0-0		
Punts (Number-Avg)									2-41.0				1-37.	C	
Fumbles-Lost									0-0				0-0		
Penalties-Yards									2-13				1-15		
Possession Time									08:06				06:54	ł	
Third-Down Conversions	;								1 of 4				0 of 2	2	
Fourth-Down Conversion	าร								0 of 0				0 of ()	
Red-Zone Scores-Chance	ces								1-1				3-3		
	1	IC ST	ATE							CLEM	SON				
Rushing	No.	Gain	Loss	Net	TD	Lg	Avg	Rushing	No.	Gain	Loss	Net	TD	Lg	Avç
Kendrick Raphael	3	19	2	17	0	16	5.7	Jay Haynes	3	36	0	36	1	19	12.0
Jordan Waters	1	3	0	3	0	3	3.0	Cole Turner	1	18	0	18	1	18	18.0
Kevin "KC" Concepcion	1	2	0	2	0	2	2.0	Keith Adams Jr.	2	11	0	11	0	6	5.5
Hollywood Smothers	1	2	0	2	0	2	2.0	Phil Mafah	2	9	0	9	0	5	4.5
Passing	C-A-I	Y	ds T	D	Long	3	Sack	Passing	C-A	-1	Yds	TD	Lon	g	Sack
CJ Bailey	5-9-0	4	5 1		13		1	Cade Klubnik	7-13	-0	103	0	40		0
								TEAM	0-1-	0	0	0	0		0
Receiving	TAR	No.	Yards	YA	AC	TD	Long	Receiving	TAR	No.	Yards	YA	С	TD	Long
Kevin "KC" Concepcion	7	3	28	2	2	0	13	T.J. Moore	1	1	40	8		0	40
Justin Joly	1	1	12	3	3	0	12	Troy Stellato	2	1	25	29)	0	25
Jordan Waters	1	1	5	3	3	1	5	Adam Randall	2	1	12	7		0	12
								Jake Briningstool	1	1	11	13	3	0	11
Punting	No.	Yds	Avg	Lon	ıg	In20	ТВ	Punting	No.	Yds	Avg	Lon	g	In20	тв
Caden Noonkester	2	82	41.0	42		1	0	Aidan Swanson	1	37	37.0	37		0	0
Punt Returns	No.		Yards	٦	TD	L	ong	Punt Returns	No.		Yards	Т	D	L	ong
							_	Antonio Williams	1		21		0		21
Kick Returns	No.		Yards	٦	ГD	L	ong	Kick Returns	No.		Yards	Т	D	L	ong
Tackles	UA-A	1	Total	5	Sacks		TFL	Tackles	UA-	A	Total	S	acks		TFL
Caden Fordham	2-1		3		0.0		0.0	R.J. Mickens	1-3		4		0.0		0.0
Aydan White	1-1		2		0.0		0.0	Barrett Carter	1-1		2		0.0		0.0
Bishop Fitzgerald	2-0		2		0.0		1.0	Khalil Barnes	1-1		2		0.0		0.0
Brandon Cisse			Shelton Lewis	0-2		2		0.0		0.0					
Qtr Time Scoring Pla											_				V-H
-	-	s 5 vd r	ass from	#16.0	Bailo	v (#9/	K Vinese	ett kick), 9-71, 04:37							7-0
2nd 07:23 NOST - #7 C															7-7
2nd 01:15 CLEM - #26			,												7-14
	-					NOR),	5 05, 05.	16							7-14

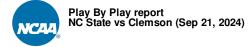
2nd 00:00 CLEM - #81 N.Hauser 20 yd FG, 7-24, 00:47



3rd Quarter

		3rd Quarter	
	Stata driva	#38 R.Gunn III kickoff 65 yards to the NCST00, Touchback.	
		starts at 15:00 Shotgun #16 C.Bailey pass complete short middle to #87 D.Daniels caught at NCST34, for 9 yards to the NCST34 (#0 B.Carter).	
2-1	NCST34	Shotgun #16 C.Bailey pass complete short right to #5 N.Rogers caught at NCST34, for 13 yards to the NCST47 (#2 S.Lewis), 1ST DOWN.	P12
		Shotgun #7 J.Waters rush middle for 8 yards gain to the CLEM45 (#0 B.Carter; #7 K.Barnes).	
2-2 3-2		Shotgun #16 C.Bailey pass incomplete deep right thrown to CLEM16 QB hurried by #17 W.Woodaz. Shotgun #16 C.Bailey pass complete short left to #80 T.Anderson caught at CLEM45, for 0 yards to the CLEM45 (#9	
4-2		R.Mickens). Shotgun #16 C.Bailey pass incomplete short left to #10 K.Concepcion thrown to CLEM40, TURNOVER ON DOWNS.	
	maan driva	6 plays, 30 yards, 02:48	
		No Huddle-Shotgun #2 C.Klubnik pass incomplete short right to #0 A.Williams thrown to CLEM50 broken up by #3 A.White.	
2-1	0 CLEM45	No Huddle-Shotgun #7 P.Mafah rush middle for 11 yards gain to the NCST44 (#11 J.Carter), 1ST DOWN. No Huddle-Shotgun #2 C.Klubnik pass complete short middle to #8 A.Randall caught at NCST28, for 25 yards to the NCST19 (#7 B.Fitzgerald; #2 B.Cisse), 1ST DOWN.	R18 P19
		No Huddle-Shotgun #26 J.Haynes rush left for 3 yards gain to the NCST16 (#10 C.Fordham; #5 D.Kaufman).	
2-7 3-1		No Huddle-Shotgun #2 C.Klubnik rush left for 6 yards gain to the NCST10 (#10 C.Fordham), out of bounds. (09:57) No Huddle-Shotgun #2 C.Klubnik rush left for 0 yards to the NCST10 (#97 N.Potter).	
4-1	NCST10	PENALTY NCST Offside (#8 D.Betty) 5 yards from NCST09 to NCST04, 1ST DOWN.	X20
1-(G NCST04	(09:07) No Huddle #2 C.Klubnik pass complete short right to #8 A.Randall caught at NCST01, for 4 yards to the NCST00 TOUCHDOWN, clock 09:07.	
	NCST03	#81 N.Hauser kick attempt good (H: #88 C.Swinney, LS: #58 H.Caspersen).	
		NC State 7, Clemson 52.	
NC	· Stato drivo	<i>7 plays, 54 yards, 03:05</i> (09:07) #38 R.Gunn III kickoff 65 yards to the NCST00, Touchback. starts at 09:07	
		(09:07) Shotgun #16 C.Bailey pass incomplete deep right to #82 K.Jackson thrown to NCST47 PENALTY CLEM Pass	X13
		Interference (#10 J.Lukus) 15 yards from NCST25 to NCST40, 1ST DOWN. NO PLAY.	
1-1	0 NCST40	(09:02) Shotgun #16 C.Bailey pass complete short right to #6 W.Grimes caught at NCST46, for 23 yards to the CLEM37 (#10 J.Lukus), out of bounds, 1ST DOWN.	P14
1-1	0 CLEM37	(08:19) Shotgun #10 K.Concepcion rush right for 2 yards gain to the CLEM35 (#99 A.Hoffler).	
2-8	CLEM35	(07:32) Shotgun #0 K.Raphael rush left for 1 yard loss to the CLEM36 (#47 S.Brown). (06:52) Shotgun #16 C.Bailey pass incomplete deep right to #82 K.Jackson thrown to CLEM15 PENALTY CLEM Pass	X15
		Interference (#2 S.Lewis) 15 yards from CLEM36 to CLEM21, 1ST DOWN. NO PLAY.	
1-1	0 CLEM21	(06:42) Shotgun #16 C.Bailey pass incomplete deep left to #10 K.Concepcion thrown to CLEM00 PENALTY CLEM Pass Interference (#23 A.Hampton) 11 yard from CLEM21 to CLEM10, 1ST DOWN. NO PLAY.	X16
1-(G CLEM10 CLEM03	(06:42) Shotgun #0 K.Raphael rush middle for 10 yards gain to the CLEM00 TOUCHDOWN, clock 06:38, 1ST DOWN. #94 K.Vinesett kick attempt good (H: #98 C.Noonkester, LS: #92 A.Arias).	R17
		NC State 14, Clemson 52.	
		<i>4 plays, 75 yards, 02:29</i> (06:38) #90 C.Smith kickoff 65 yards to the CLEM00, Touchback.	
Cle	emson drive	e starts at 06:38	
1-1	0 CLEM25	(06:34) No Huddle #17 C.Vizzina pass complete short left to #8 A.Randall caught at CLEM25, for 19 yards to the CLEM44 (#14 R.Hinton), out of bounds, 1ST DOWN.	P21
1-1	0 CLEM44		
2-1	NCST47	(05:29) No Huddle #19 K.Adams Jr. rush middle for 2 yards gain to the NCST45 (#88 I.Shirley; #97 N.Potter), 1ST DOWN.	R22
		(04:53) No Huddle #17 C.Vizzina pass incomplete short left to #6 T.Brown thrown to NCST45 broken up by #97 N.Potter. (04:46) No Huddle #17 C.Vizzina pass incomplete deep right to #1 T.Moore thrown to NCST18 QB hurried by #34 K.Bonner.	
		(04:35) No Huddle #17 C.Vizzina sacked for loss of 3 yards to the NCST48 (#0 S.Brown). (03:52) #39 A.Swanson punt 42 yards to the NCST06 fair catch by #21 J.Coit at NCST06 PENALTY NCST Running Into	
		The Kicker declined. 6 plays. 27 yards. 02:46	
		starts at 03:52	
		(03:27) Shotgun #20 H.Smothers rush middle for 2 yards loss to the NCST04 (#47 S.Brown). (03:20) Timeout by NCS.	
3-1	2 NCST04	(03:07) Shotgun #16 C.Bailey pass incomplete short right to #10 K.Concepcion thrown to NCST13. (03:03) Shotgun #16 C.Bailey pass incomplete short right to #15 J.Joly thrown to NCST08 broken up by #24 T.Venables. (02:55) #98 C.Noonkester punt 49 yards to the CLEM47, TURNOVER ON DOWNS. <i>3 plays2 yards. 01:06</i>	
Cle	emson drive	starts at 02:46	
1-1	0 CLEM47	(02:47) No Huddle #26 J.Haynes rush middle for 0 yards to the CLEM47 (#0 S.Brown). (02:10) No Huddle #17 C.Vizzina pass incomplete short middle to #10 T.Stellato thrown to NCST46 QB hurried by #10	
3-1	0 CLEM47	C.Fordham. (02:07) No Huddle #17 C.Vizzina rush middle for 18 yards gain to the NCST35 (#0 S.Brown) PENALTY CLEM Holding	
3-2	20 CLEM37	(#52 E.Thurmon) 10 yards from CLEM47 to CLEM37. NO PLAY. (01:15) No Huddle #17 C.Vizzina pass complete short middle to #26 J.Haynes caught at CLEM36, for 9 yards to the	
4-1	1 CLEM46	CLEM46 (#10 C.Fordham). (00:44) #39 A.Swanson punt 38 yards to the NCST16 #21 J.Coit return 16 yards to the NCST32 (#17 W.Woodaz). 3 plays, -1 yards, 02:01	
NC	State drive	starts at 00:45	





1-10 NCST32 (00:31) Shotgun #16 C.Bailey pass intercepted by #23 A.Hampton at CLEM47 #23 A.Hampton return 53 yards to the NCST00 TOUCHDOWN, clock 00:32.

NCST03	#81	N.Hauser	kick attem	pt good	(H: #88	C.Swinney	LS: #58	H.Caspersen).

Nooroo #orra.nadoer kiek attempt good (n. #oo o.owinitey, Eo. #oo n.odopersen).
NC State 14, Clemson 59.
1 plays, 0 yards, 00:13
(00:32) #38 R.Gunn III kickoff 65 yards to the NCST00, Touchback.
NC State drive starts at 00:32

1-10 NCST25 (00:30) Shotgun #0 K.Raphael rush middle for 4 yards gain to the NCST29 (#22 D.Crayton; #24 T.Venables).

		Time		1st D	owns		Conve	ersions			
Summary	Score	Poss	R	Р	Х	Т	3rd	4td	Rushing	Passing	Penalties
NC State	7	07:08	1	2	3	6	0-2	0-1	6-21	4-9-1-45	1-5
Clemson	14	07:52	2	2	1	5	0-3	0-0	7-19	5-9-0-66	4-51



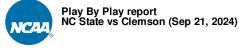


7-14

Kendrick Raphael 3 14 1 13 1 10 4.3 Jordan Waters 1 8 0 8 0 8 0.0 8 0.0 8 0.0 8 0.0 8 0.0 8 0.0 8 0.0 8 0.0 8 0.0 8 0.0 8 0.0 8 0.0 8 0.0 3 0 1 1 1 0 11 0 11 0 11 0 11 1 11 1 11 0 11 0 11 1 11 11 0 11	THIRD QUARTER							NC	ST				CLE	М					
Rushes Arabos (NET)6-217-197-19Passis (no AVDS (NET)6-217-197-197-19Passis (no AVDS (NET)7-197-197-197-19TOTAL OFFENSE PLAYS ARDS1-167-197-197-197-19TOTAL OFFENSE PLAYS ARDS7-197-197-197-197-19Punts (Number Avg)7-197-197-197-197-197-19Fourth-Dow Conversions7-197-197-197-197-197-197-19Fourth-Dow Conversions77<7<7<7<7<7<7<7<7<7<7<7<7<7<7<7<7<7<7<	Score								7				14						
PASSING YDS (NET) 45 66 Passes Comp-Att-Int 4-9-1 5-9-0 Fumble Returns-Yards 0.0 0.0 Punt Returns-Yards 0.0 0.0 Punts (Number-Arg) 1.53 4.51 Punts (Number-Arg) 0.0 0.0 0.0 Passession Time 0.0 0.0 0.0 0.0 Read-Core Score-Chances 0.0	FIRST DOWNS							(6				5						
Passes Grop-Aft.Int 4-9-1 5-9-0 TOTA DOFENSE PLAYS-YARDS 15-6 16-85 TOTAL OFFENSE PLAYS-YARDS 0-0	RUSHES-YARDS (NET))						6-	21				7-19)					
TOTAL OFFENSE PLAYS-YARDS 15.66 16.85 Fumble Returns-Yards 0.0 0.0 Fumble Returns-Yards 1.16 0.0 0.0 Nickoff Returns-Yards 0.0 1.49.0 2.40.0 Fumbles-Avgl 1.49.0 2.440.0 2.40.0 Fumbles-Lase 0.0 1.49.0 2.40.0 Possession Time 0.0 0.0 0.0 Product-Svards 0.0 0.0 0.0 Fed-Zone Scores-Chances 0.0 0.0 0.0 0.0 0.0 Redving No. Gain Loss Net TD Lg Avg No. Cash Kubnik 2.0 0.0 3.0 0.0 0.0 Servin 'KC Concepcion 1 0.0 2.0 2.0 0.0 3.0 0.0 3.0 0.0 3.0 0.0 3.0 0.0 3.0 0.0 3.0 0.0 3.0 0.0 <td>PASSING YDS (NET)</td> <td></td> <td></td> <td></td> <td></td> <td></td> <td></td> <td>4</td> <td>5</td> <td></td> <td></td> <td></td> <td>66</td> <td></td> <td></td>	PASSING YDS (NET)							4	5				66						
Fundle Returns-Yards 0,0 0,0 0,0 Punt Returns-Yards 0,0 <td>Passes Cmp-Att-Int</td> <td></td> <td></td> <td></td> <td></td> <td></td> <td></td> <td>4-9</td> <td>9-1</td> <td></td> <td></td> <td></td> <td>5-9-0</td> <td>0</td> <td></td>	Passes Cmp-Att-Int							4-9	9-1				5-9-0	0					
Punt Returns-Yards 0 0 0 Kickoff Returns-Yards 0.0 1-53 0.0 1-53 Punts (Number-Avg) 1-49.0 2-40.0 0 1-55 2-45.0 Punts (Number-Avg) 1-5 4-51 5 5<	TOTAL OFFENSE PLA	YS-YAF	RDS					15	-66				16-8	5					
No.	Fumble Returns-Yards							0	-0				0-0						
Interception Returns-Yards0-01-53Punts (Number-Avg)	Punt Returns-Yards							1-	16				0-0						
Panis (Number Avg)148.02-40.0Fundies-Lost000-0Penalties Yards0.000Penalties Yards0.00000Penalties Yards0000000000000000000000000000000Penatimes Area No. <th <="" colspan="4" td=""><td>Kickoff Returns-Yards</td><td></td><td></td><td></td><td></td><td></td><td></td><td>0</td><td>-0</td><td></td><td></td><td></td><td>0-0</td><td></td><td></td></th>	<td>Kickoff Returns-Yards</td> <td></td> <td></td> <td></td> <td></td> <td></td> <td></td> <td>0</td> <td>-0</td> <td></td> <td></td> <td></td> <td>0-0</td> <td></td> <td></td>				Kickoff Returns-Yards							0	-0				0-0		
Primilies -Lost 0-0 0-0 Penalties-Yards 0-0 0-0 Penalties-Yards 0.5 4-51 Dossession Time 0 of 2 0 of 2 0 of 0 Prouth-Down Conversions 0 of 1 0 of 2 0 of 2 0 of 0 Red-King Rone Scores-Chances CLEMSON Reshing No. Gain Los No. Reshing No. Reshing No. CLEMSON Reshing No. CLEMSON CLEMSON Chain facture fact	Interception Returns-Ya	rds						0	-0				1-53	3					
Promibles - Lost 0-0 0-0 Penalties-Yards 1-5 4-51 Possession Time 07:00 0 of 2 0 of 0 Third-Down Conversions 0 of 1 0 of 2 0 of 2 0 of 0 Red-Zone Scores-Chances EXENT ELEMSING Red-Xone Scores-Chances No.	Punts (Number-Avg)							1-4	9.0				2-40.	0					
Possession Time 07:08 0 of 2 0 of 1 0								0	-0				0-0						
0 of 2 0 of 2 0 of 2 0 of 3 Fourth-Down Conversions 0 of 1 0 of 2 0 of 2 0 of 1 Red-zonse. 2.2 1 0	Penalties-Yards							1	-5				4-51						
O of 1 0 of 1 0 of 1 Red-Zone Scores-Chances 2.2 1.1 Sectores-Chances 2.2 1.1 Sectores-Chances CLEINSOU Red-Zone Scores-Chances 2.2 1.1 2 1.1 Sectores Colspan="4">Red-Xone Scores-Chances CLEINSOU CLEINSOU 2.2 1.1 0 1.1 Sectores Colspan="4">CA-I Yds TO Long Redeving 7.2 2.1 1.1 2.1 1.1 1.1 0 0.0 Pasing CA-I Yds YD Long Receiving 7.1 2.2 0 0 0 Pasing CA-I Yds YAC TD Long <th col<="" td=""><td>Possession Time</td><td></td><td></td><td></td><td></td><td></td><td></td><td>07</td><td>:08</td><td></td><td></td><td></td><td>07:5</td><td>2</td><td></td></th>	<td>Possession Time</td> <td></td> <td></td> <td></td> <td></td> <td></td> <td></td> <td>07</td> <td>:08</td> <td></td> <td></td> <td></td> <td>07:5</td> <td>2</td> <td></td>	Possession Time							07	:08				07:5	2				
2.2 1.1 Kendrick Raphael 3 Na Na <th c<="" td=""><td>Third-Down Conversions</td><td>5</td><td></td><td></td><td></td><td></td><td></td><td>0 0</td><td>of 2</td><td></td><td></td><td></td><td>0 of</td><td>3</td><td></td></th>	<td>Third-Down Conversions</td> <td>5</td> <td></td> <td></td> <td></td> <td></td> <td></td> <td>0 0</td> <td>of 2</td> <td></td> <td></td> <td></td> <td>0 of</td> <td>3</td> <td></td>	Third-Down Conversions	5						0 0	of 2				0 of	3				
No. Gain Loss Net TD Lg Avg Kendrick Raphael 3 14 1 13 1 10 4.3 Jordan Waters 1 8 0 8 0 8 0 2.0 2.0 2.0 2.0 3 0 3 3 1 10 1.1 0 11 0 11 0 11 11 11 11 0 11 12 <td>Fourth-Down Conversion</td> <td>าร</td> <td></td> <td></td> <td></td> <td></td> <td></td> <td>0 0</td> <td>of 1</td> <td></td> <td></td> <td></td> <td>0 of</td> <td>0</td> <td></td>	Fourth-Down Conversion	าร						0 0	of 1				0 of	0					
Rushing No. Gain Loss Net TD Lg Avg Kendrick Raphael 3 14 1 13 1 10 4.3 Jordar Waters 1 8 0 8 8.0 8.0 8.0 Aug Phil Mafah 1 11 0 11 0 11 0 11 11 11 0 11 0 11 11 11 11 11 11 11 0 11 0 11	Red-Zone Scores-Chanc	ces						2	-2				1-1						
Rushing No. Gain Loss Net TD Lg Avg Kendrick Raphael 3 14 1 13 1 10 4.3 Jordar Waters 1 8 0 8 8.0 8.0 8.0 Aug Phil Mafah 1 11 0 11 0 11 0 11 11 11 0 11 0 11 11 11 11 11 11 11 0 11 0 11		N	NC ST	ATE						CI FM	SON								
Kendrick Raphael 3 14 1 13 1 10 4.3 Jordan Waters 1 8 0 8 0 8 0.0 8 0.0 8 0.0 3 0 1 0 11 0 11 0 11 0 11 11 11 0 11 0 11 11 11 0 11 0 11 11 11 0 11 11 11 11 0 11	Rushina				Net	TD I	a Ava	Rushing				Net	TD	La	Avg				
Jordan Waters 1 8 0 8 0.0 8 8.0 8 8.0 Kevin "KC" Concepcion 1 2 0 2 0 2 2.0 3 0 3 0 3 1 Hollywood Smothers 1 0 2 -2 0 0 -2.0 Passing C-AI Yds TD Long Sack Passing C-AI Yds TD Long Sack Christopher Vizzina 3.6-0 3.7 0 1 1 2.0 1 Long Cade Klubnik 2.3 2.0 1 Cade Klubnik 2.3 2.0 1 Cade Klubnik 2.3 0 1 0 2.0 1 1 2.0 1 1 2.0 1 1 2.0 1 2.0 2.0 2.0 2.0 2.0 2.0 2.0 <th2.0< th=""> <th2.0< th=""></th2.0<></th2.0<>	v	3	14	1	13				1	11	0	11			11.0				
Kevin "KC" Concepcion 1 2 0 2 0 2 2.0 0 2 2.0 3 0 1<	•		8	0		0		Cade Klubnik	2	6	0	6	0	6	3.0				
Hollywood Smothers 1 0 2 -2 0 0 -2.0 Passing C-A-I Yds TD Long Sack CJ Bailey 4-9-1 45 0 23 0 1 2 0 1 1 0 1 0 1 0 1 0 1 2 0 1 0 1 0 1 0 1 1 2 0 1 1 1 1 1 1 1 2 0 <th1< th=""> 1 2 1<!--</td--><td></td><td>1</td><td>2</td><td>0</td><td>2</td><td></td><td></td><td></td><td></td><td>3</td><td>0</td><td>3</td><td></td><td>3</td><td>1.5</td></th1<>		1	2	0	2					3	0	3		3	1.5				
Passing C-A-I Yds TD Long Sack CJ Bailey 4-9-1 4-5 0 2-3 0 Christopher Vizzina 3-6-0 37 0 19 1 Receiving TAR No. Yards YAC TD Long Christopher Vizzina 3-6-0 37 0 19 1 0 1 0 10 1 2-3 0 Christopher Vizzina 3-6-0 37 0 19 1 0 1 0 1 0 1 0 1 0 1 0 1 0 1 0 1 0 1 0					-2	0		, ,	1		0	2			2.0				
CJ Bailey 4-9-1 45 0 23 0 Christopher Vizzina 3-6-0 37 0 19 1 Receiving TAR No. Yards YAC TD Long Wesley Grimes 1 1 23 17 0 23 0 18 No. Yards YAC TD Long Wesley Grimes 1 1 23 17 0 23 0 13 19 0 0 9 Dante Daniels 1 1 13 13 0 13 13 0 13 19 10 0 9 Dante Daniels 1 1 0 0 0 9 Attonio Williams 1 0 0 0 9 Punting No. Yds Avg Long TB Long Punting No. Yards TD Long Jalen Coit 1 16 0 16 16 Kick Returns No. Yards TD Long Long Earrett Car	•	C-A-I	Ŷ	ds T	D	Long			C-A-	I Y	/ds ·	TD	Lon	a	Sack				
Receiving TAR No. Yards YAC TD Long Wesley Grimes 1 1 23 17 0 23 Noah Rogers 1 1 13 13 0 13 Dante Daniels 1 1 9 0 0 9 Terrell Anderson 1 1 0 0 0 9 Punting No. Yds Avg Long Adam Randall 4 4 57 29 1 25 Dante Daniels 1 1 0 0 9 Adam Randall 4 4 4 57 29 1 25 0 Punte Daniels 1 1 0 0 0 0 1 0 <t< td=""><td></td><td>4-9-1</td><td></td><td>45 (</td><td></td><td><u> </u></td><td>0</td><td>ů.</td><td>3-6-0</td><td>)</td><td>37</td><td>0</td><td></td><td>0</td><td>1</td></t<>		4-9-1		45 (<u> </u>	0	ů.	3-6-0)	37	0		0	1				
Receiving TAR No. Yards YAC TD Long Wesley Grimes 1 1 23 17 0 23 Noah Rogers 1 1 13 13 0 13 Dante Daniels 1 1 9 0 0 9 Terrell Anderson 1 1 0 0 9 Punting No. Yds Avg Long No Yds Avg 0							-				-	-							
Wesley Grimes 1 1 23 17 0 23 Noah Rogers 1 1 13 13 0 13 Dante Daniels 1 1 9 0 0 9 Terrell Anderson 1 1 0 0 0 9 Punting No. Yds Avg Long No. Yds Avg Long Jalen Coit 1 16 0 16	Receiving	TAR	No.	Yards	YAC	с тр	Lona	Receiving			Yards	s YA		TD	Long				
Noah Rogers 1 1 13 13 0 13 Jay Haynes 1 1 9 00 9 Dante Daniels 1 1 9 0 0 9 Antonio Williams 1 0 <		1					-								25				
No. Yards TD Long Punt Returns No. Yards TD Long Aidan Swanson 2 80 40.0 42 1 1 0 <td< td=""><td></td><td>1</td><td></td><td>-</td><td></td><td>-</td><td>-</td><td></td><td></td><td>1</td><td>-</td><td></td><td></td><td></td><td></td></td<>		1		-		-	-			1	-								
Terrell Anderson 1 1 0	-	-		-	-	-	-		-	-	-		-						
PuntingNo.YdsAvgLongIn20TBCaden Noonkester14949.04900Aidan Swanson28040.04211Punt ReturnsNo.YardsTDLongNo.YardsTDLongJalen Coit116016Kick ReturnsNo.YardsTDLongTacklesUA-ATotalSacksTFLCaden Fordham2-130.00.0Brandon Cisse1-120.00.0Noah Potter1-120.00.0Sean Brown2-021.01.0Qtr Time Scoring Play-1.01.0		-		-	-	-				-				-	-				
Caden Noonkester 1 49 49.0 49 0 0 Punt Returns No. Yards TD Long Jalen Coit 1 16 0 16 Kick Returns No. Yards TD Long Tackles UA-A Total Sacks TFL Caden Fordham 2-1 3 0.0 0.0 Barrett Carter 1-1 2 0.0 0.0 Noah Potter 1-1 2 0.0 0.0 Aidan Swanson 2 80 40.0 42 1 40 Gaden Fordham 2-1 3 0.0 0.0 60 1-1 2 0.0 0.0 Brandon Cisse 1-1 2 0.0 0.0 A.J. Hoffler 1-0 1 0.0 0.0 Sean Brown 2-0 2 1.0 1.0 Dee Crayton 0-1 1 0.0 0.0 Qtr Time Scoring Play Time		No	-				-		-	-				-	тв				
Punt ReturnsNo.YardsTDLongJalen Coit116016Kick ReturnsNo.YardsTDLongKick ReturnsNo.YardsTDLongTacklesUA-ATotalSacksTFLCaden Fordham2-130.00.0Brandon Cisse1-120.00.0Noah Potter1-120.00.0Sean Brown2-021.01.0Qtr Time Scoring PlayVariationVariationVariation	<u> </u>			•							•		•		0				
Kick Returns No. Yards TD Long Kick Returns No. Yards TD Long Tackles UA-A Total Sacks TFL Kick Returns No. Yards TD Long Barneth Carter 1-1 2 0.0 0.0 Barrett Carter 1-1 2 0.0 0.0 Brandon Cisse 1-1 2 0.0 0.0 A.J. Hoffler 1-0 1 0.0 0.0 Sean Brown 2-0 2 1.0 1.0 Dee Crayton 0-1 1 0.0 0.0 Qtr Time Scoring Play V V V V V V					-	-													
Kick ReturnsNo.YardsTDLongKick ReturnsNo.YardsTDLongTacklesUA-ATotalSacksTFLCaden Fordham2-130.00.0Brandon Cisse1-120.00.0Noah Potter1-120.00.0Sean Brown2-021.01.0Qtr Time Scoring PlayKick ReturnsNo.YardsTDKick ReturnsNo.YardsTDLongKick ReturnsNo.YardsTDLongKick ReturnsUA-ATotalSacksTFLCaden Fordham2-130.00.0Brandon Cisse1-120.00.0Noah Potter1-120.00.0Sean Brown2-021.01.0Ctr Time Scoring PlayVVV																			
Tackles UA-A Total Sacks TFL Caden Fordham 2-1 3 0.0 0.0 Brandon Cisse 1-1 2 0.0 0.0 Noah Potter 1-1 2 0.0 0.0 Sean Brown 2-0 2 1.0 1.0 Qtr Time Scoring Play Variation Variation Variation Variation		No.			Т	D		Kick Returns	No.		Yards		TD	L	ong				
Caden Fordham 2-1 3 0.0 0.0 Barrett Carter 1-1 2 0.0 0.0 Brandon Cisse 1-1 2 0.0 0.0 Sammy Brown 2-0 2 0.0 2.0 <td< td=""><td>Tackles</td><td>UA-A</td><td>۹</td><td>Total</td><td>S</td><td>acks</td><td></td><td>Tackles</td><td>UA</td><td>A</td><td>Total</td><td></td><td></td><td></td><td>TFL</td></td<>	Tackles	UA-A	۹	Total	S	acks		Tackles	UA	A	Total				TFL				
Brandon Cisse 1-1 2 0.0 0.0 Sammy Brown 2-0 2 0.0 2.0 2.0 0.0 A.J. Hoffler 1-0 1 0.0 0.0 0.0 A.J. Hoffler 1-0 1 0.0	Caden Fordham					0.0							0.0		0.0				
Noah Potter 1-1 2 0.0 0.0 A.J. Hoffler 1-0 1 0.0 0.0 Sean Brown 2-0 2 1.0 1.0 Dee Crayton 0-1 1 0.0 0.0 Qtr Time Scoring Play V											2				2.0				
Sean Brown 2-0 2 1.0 1.0 Dee Crayton 0-1 1 0.0 0.0 Qtr Time Scoring Play V V V V															0.0				
Qtr Time Scoring Play V-															0.0				
									-						V-H				
300 USUV ULEW - #8 & Bandall 4 V0 Dass from #2 U Klubnik (#81 IV Hauser Klek) 7-54 USU5		-	all 4 vd	nass from	n #2 C I	Klubnik (#81 N Ha	ser kick) 7-54 03:05							0-7				
3rd 06:38 NCST - #0 K.Raphael 10 yd rush (#94 K.Vinesett kick), 4-75, 02:29 7-			,				.,,	-							7-7				

3rd 00:32 CLEM - #23 A.Hampton 53 yd interception return (#81 N.Hauser kick), 00:13





	4th Quarter	
2-6 NC	ST29 (14:59) Shotgun #16 C.Bailey pass complete short right to #15 J.Joly caught at NCST41, for 24 yards to the CLEM47 (#16 R.Hanafin; #34 A.Mason), 1ST DOWN.	P18
1-10 CLE	EM47 (14:18) Shotgun #0 K.Raphael rush middle for 18 yards gain to the CLEM29 (#18 K.Griffin), 1ST DOWN. EM29 (13:37) Shotgun #0 K.Raphael rush middle for 6 yards gain to the CLEM23 (#93 C.Story).	R19
2-4 CLE	EM23 (12:55) Shotgun #20 H.Smothers rush left for 21 yards gain to the CLEM02 (#24 T.Venables), out of bounds, 1ST DOWN.	R20
	EM02 (12:10) Shotgun #20 H.Smothers rush right for 2 yards gain to the CLEM00 TOUCHDOWN, clock 12:07. EM03 #94 K.Vinesett kick attempt good (H: #98 C.Noonkester, LS: #92 A.Arias).	
	NC State 21, Clemson 59.	
	<i>6 plays, 75 yards, 03:25</i> (12:07) #90 C.Smith kickoff 65 yards to the CLEM00, Touchback.	
	drive starts at 12:07	
	EM25 (12:06) No Huddle #17 C.Vizzina rush right for 1 yard loss to the CLEM24 (#5 D.Kaufman). EM24 (11:29) No Huddle #24 D.Eziomume rush middle for 2 yards loss to the CLEM22 (#52 C.Wallace).	
3-13 CLE	EM22 (10:52) No Huddle-Shotgun #17 C.Vizzina pass complete short right to #5 J.Sapp caught at CLEM26, for 4 yards to the CLEM26 (#0 S.Brown).	
4-9 CLE	EM26 (10:07) #89 J.Smith punt 37 yards to the NCST37 #21 J.Coit return 11 yards to the NCST48 (#17 W.Woodaz).	
NC State	drive starts at 10:00 3 plays, 1 yards, 02:07	
1-10 NC	ST48 (09:59) Shotgun #7 J.Waters rush left for 6 yards gain to the CLEM46 (#1 B.Strozier).	
2-4 CLE	EM46 (09:18) Shotgun #12 L.Thomas pass incomplete short middle to #15 J.Joly thrown to CLEM48 broken up by #47 S.Brown QB hurried by #34 A.Mason.	
	EM46 (09:10) Shotgun #0 K.Raphael rush right for 40 yards gain to the CLEM06 (#25 R.Jones), 1ST DOWN.	R21
	EM06 (08:27) Shotgun #28 D.Jones, II rush middle for 6 yards gain to the CLEM00 TOUCHDOWN, clock 08:21. EM03 #94 K.Vinesett kick attempt good (H: #98 C.Noonkester, LS: #92 A.Arias).	
	NC State 28, Clemson 59. 4 plays, 52 yards, 01:39	
	(08:21) #90 C Smith kickoff 65 vards to the CLEM00. Touchback.	
	drive starts at 08:21 EM25 (08:14) No Huddle-Shotgun #14 T.Pearman rush left for 9 yards gain to the CLEM34 (#5 D.Kaufman), out of bounds.	
2-1 CLE	EM34 (07:51) No Huddle-Shotgun #21 J.Green rush middle for 3 yards gain to the CLEM37 (#36 K.McBride), 1ST DOWN.	R23
1-10 CLE	EM37 (07:24) No Huddle-Shotgun #14 T.Pearman rush middle for 6 yards gain to the CLEM43 (#27 J.Parker; #5 D.Kaufman). EM43 (06:40) No Huddle-Shotgun #21 J.Green rush middle for 2 yards gain to the CLEM45 (#36 K.McBride).	
3-2 CLE	EM45 (06:03) No Huddle-Shotgun #24 D.Eziomume rush middle for 4 yards gain to the CLEM49 (#14 R.Hinton), 1ST DOWN.	R24
	EM49 (05:25) No Huddle-Shotgun #14 T.Pearman pass incomplete short left to #85 C.Johnson thrown to NCST45. EM49 (05:21) No Huddle-Shotgun #32 W.Segars Jr. rush middle for 2 yards gain to the NCST49 (#36 K.McBride).	
	(05:11) Timeout by NCS. ST49 (04:43) No Huddle-Shotgun #14 T.Pearman pass complete short right to #82 J.Crosby caught at NCST45, for 4 yards to	
	the NCST45 (#22 J.Vick).	
	ST45 PENALTY CLEM Delay Of Game 5 yards from NCST45 to NCST50. NO PLAY. ST50 (03:54) #89 J.Smith punt 37 yards to the NCST13 fair catch by #21 J.Coit at NCST13.	
	8 plays, 25 yards, 04:34	
	drive starts at 03:47 ST13 (03:47) Shotgun #20 H.Smothers rush left for 9 yards gain to the NCST22 (#1 B.Strozier).	
2-1 NC	ST22 (03:11) Shotgun #20 H.Smothers rush middle for 9 yards gain to the NCST31 (#47 S.Brown), 1ST DOWN.	R22
	ST31 (02:40) Shotgun #28 D.Jones, II rush right for 0 yards to the NCST31 (#22 D.Crayton; #42 H.Brown-Shuler). ST31 (01:57) Shotgun #12 L.Thomas pass complete short right to #84 J.Baldwin caught at NCST28, for 1 yard loss to the	
	NCST30 (#47 S.Brown).	
3-11 NC	(01:56) Timeout. ST30 (01:56) Shotgun #28 D.Jones, II rush left for 7 yards gain to the NCST37 (#14 R.Billings; #47 S.Brown).	
4-4 NC	ST37 (01:13) Shotgun #12 L.Thomas rush left for 9 yards gain to the NCST46 (#47 S.Brown), 1ST DOWN.	R23
1-10 NC	ST46 (00:50) Shotgun #12 L.Thomas pass complete short left to #80 T.Anderson caught at NCST44, for 0 yards to the NCST46 (#35 A.Randall).	
2-10 NC	ST46 (00:35) Shotgun #12 L.Thomas pass complete short middle to #28 D.Jones, II caught at NCST50, for 14 yards to the CLEM40 (#47 S.Brown; #22 D.Crayton), 1ST DOWN.	P24
	EM40 (00:14) Shotgun #12 L.Thomas pass incomplete deep left to #80 T.Anderson thrown to CLEM01.	
2-10 CLE	EM40 (00:13) Shotgun #12 L.Thomas pass complete short left to #80 T.Anderson caught at CLEM27, for 40 yards to the CLEM00 TOUCHDOWN, clock 00:05, 1ST DOWN.	P25
CLE	EM03 #94 K.Vinesett kick attempt good (H: #98 C.Noonkester, LS: #92 A.Arias).	
<u> </u>	NC State 35, Clemson 59. 10 plays, 87 yards, 03:42	
	(00:05) #90 C.Smith kickoff 65 yards to the CLEM00, Touchback.	
	drive starts at 00:05 M25 Kneel down by #15 P.Tyson at CLEM24 for loss of 1 yard.	
	1 plays, -1 yards, 00:05	

	Time						Conve	ersions			
Summary	Score	Poss	R	Р	Х	т	3rd	4td	Rushing	Passing	Penalties
NC State	21	08:14	5	3	0	8	1-2	1-1	12-133	5-7-0-77	0-0
Clemson	0	06:46	2	0	0	2	1-3	0-0	9-22	2-3-0-8	1-5





21-0

FOURTH QUARTER										NCST				CLE	M		
Score										21				0			
FIRST DOWNS										8				2			
RUSHES-YARDS (NET	Г)								1	2-133				9-22	2		
PASSING YDS (NET)	,									77				8			
Passes Cmp-Att-Int										5-7-0				2-3-()		
TOTAL OFFENSE PL	AYS-YA	RDS							1	9-210				12-3	0		
Fumble Returns-Yards	-	-								0-0				0-0			
Punt Returns-Yards										1-11				0-0			
Kickoff Returns-Yards										0-0				0-0			
Interception Returns-Ya	ards									0-0				0-0			
Punts (Number-Avg)										0-0.0				2-37.			
Fumbles-Lost										0-0				0-0	-		
Penalties-Yards										0-0				1-5			
Possession Time										08:14				06:4			
Third-Down Conversion	IS									1 of 2				1 of	-		
Fourth-Down Conversion	•									1 of 1				0 of	-		
Red-Zone Scores-Char	-									1-1				0-0	-		
		NC ST	ATE							• •	CLEM	SON		00			
Rushing	No.	Gain	Loss	Net	TD	Lg	Avg		Rushing	No.	Gain	Loss	Net	TD	Lg	A	
Kendrick Raphael	3	64	0	64	0	Lg 40	21.3		Trent Pearman	2	15	0	15	0	9	7	
Hollywood Smothers	4	41	0	41	1	40 21	10.2		Jarvis Green	2	5	0	5	0	3	2	
Demarcus Jones. II	3	13	0	13	1	7	4.3		David Eziomume	2	4	2	2	0	4	- 1	
Lex Thomas	1	9	0	9	0	9	9.0		Wise Segars Jr.	1	2	0	2	0	2	2	
Passing	C-A-I	-	-	D	Long	5	Sack		Passing	Ċ-A	_	′ds	TD	Lon	_	Sac	
Lex Thomas	4-6-0			1	40		0			Christopher Vizzina	1-1-		4	0	4	9	0
CJ Bailey	1-1-0				40 24				Trent Pearman	1-2-	-	4	0	4		0	
•	TAR			-		-				TAR	-	-	-		тп		
Receiving		No.	Yards			D	Long		Receiving		No.	Yard		AC	TD	Lon	
Terrell Anderson	3	2	40	29		1	40		Josh Sapp	1	1	4		2	0	4	
Justin Joly	2	1	24	12		0	24		Jackson Crosby	1	1	4)	0	4	
Demarcus Jones, II	1	1	14	10		0	14		Charlie Johnson	1	0	0	(C	0	0	
Jakolbe Baldwin	1	1	-1	2		0	0					-				_	
Punting	No.	Yds	Avg	Lon	ig l	n20	тв		Punting	No.	Yds	Avg	Loi	•	In20	Т	
- . - .				_					Jack Smith	2	74	37.0	3		1	(
Punt Returns	No.		Yards		TD ^		ong		Punt Returns	No		Yards		TD	L	ong	
Jalen Coit	1		11 Marida		0		11		Kick Returns	Na		Varda		TD			
Kick Returns	No.	•	Yards			L	ong			No		Yards		TD		ong	
Tackles	UA-/		Total		Sacks		TFL		Tackles	UA		Total		Sacks		TFL	
DK Kaufman	2-1		3		0.0		1.0		Sammy Brown	3-		5		0.0		1.0	
Kelvon McBride	3-0		3		0.0		0.0		Branden Strozier	2-		2		0.0		0.0	
Chazz Wallace	1-0		1		0.0		1.0		Dee Crayton	0-		2		0.0		0.0	
Jackson Vick	1-0		1		0.0		0.0		Armon Mason	0-	1	1		0.0		0.0	
Qtr Time Scoring P	-															۷-	
4th 12:07 NCST - #2			•	•			,									7-	
4th 08:21 NCST - #2	8 D.Jone	es, II 6	yd rush (#94 K.\	/ineset	t kick), 4-52, 0	1:39								14	

4th 00:05 NCST - #80 T.Anderson 40 yd pass from #12 L.Thomas (#94 K.Vinesett kick), 10-87, 03:42

